# A mortar-type finite element approach for embedding 1D beams into 3D solid volumes


### Ivo Steinbrecher<sup>1</sup> and Alexander Popp<sup>1</sup>

<sup>1</sup>Institute for Mathematics and Computer-Based Simulation, University of the Bundeswehr Munich, Germany

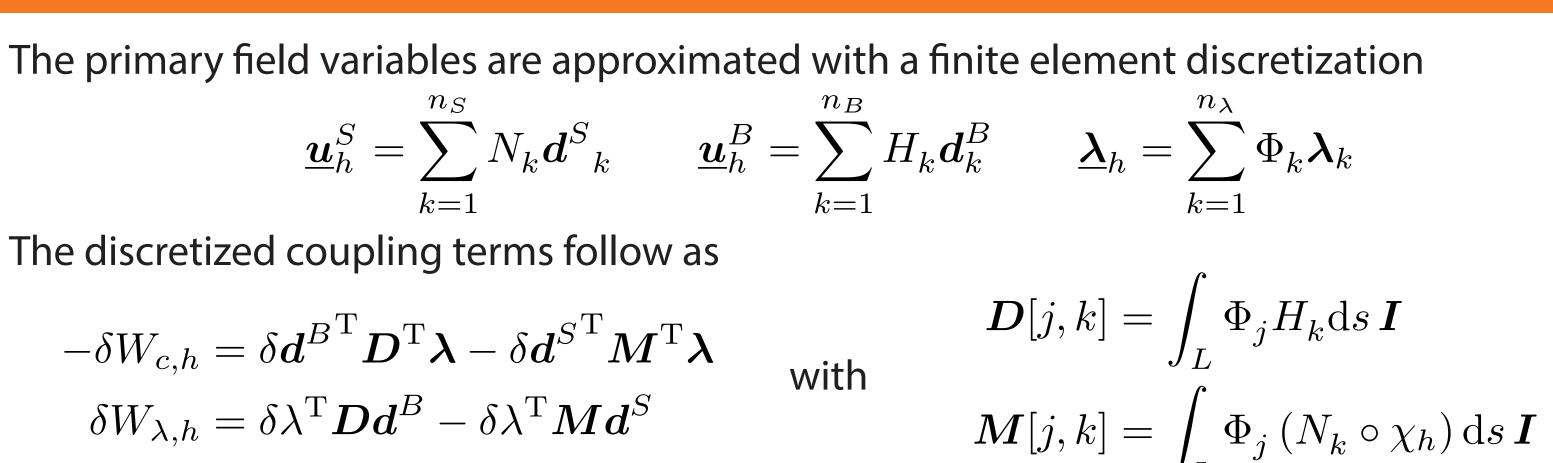
### Motivation

The interaction of beam-like structures with three-dimensional objects (1D-3D) can be found in a variety of different applications. Mechanically, the inteaction can be divided into three different types:

### Beam-to-Solid ...



## Discretization






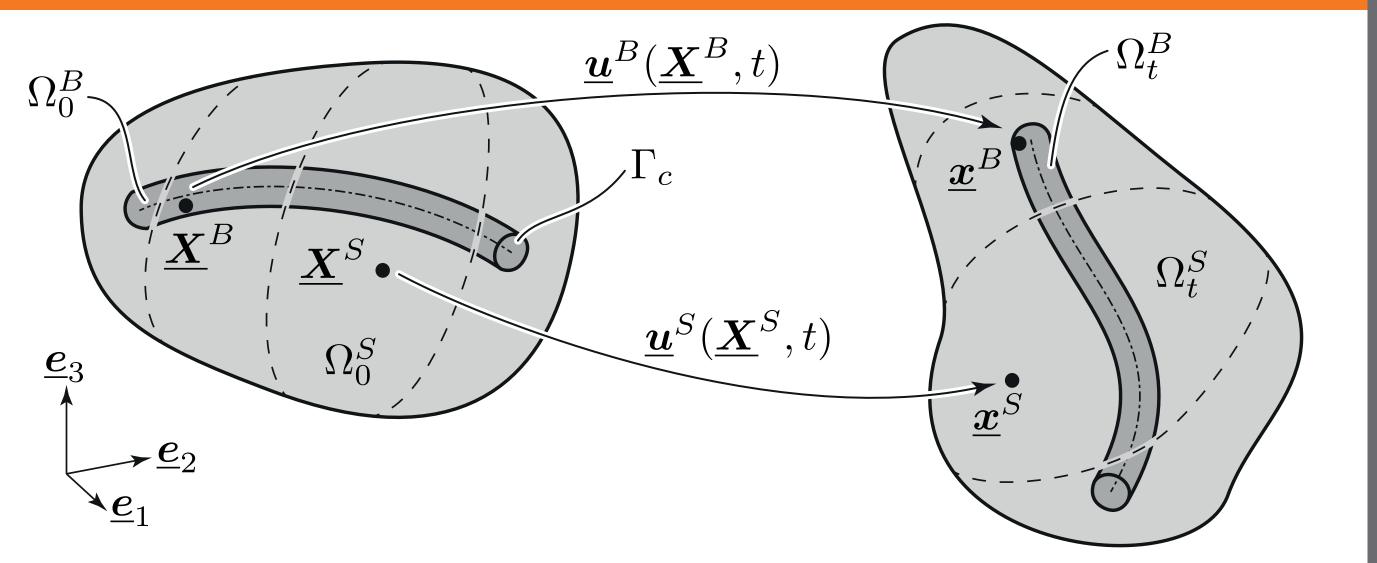


Beam-to-solid volume coupling can be considered the most fundamental of the three cases and will be investigated in detail here.

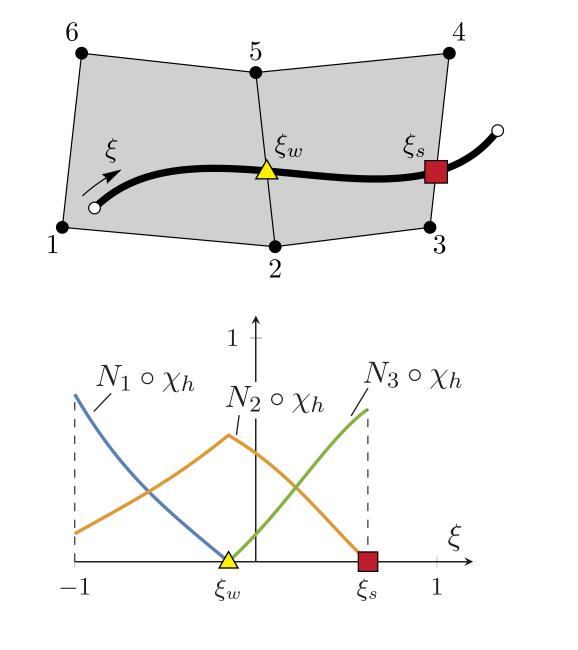
Different methods exist to model embedded beams in volumes. The proposed approach aims to fill the gap between homogenized and full 3D models by coupling efficient 1D beam elements [1] to 3D solids.



**Problem Description** 

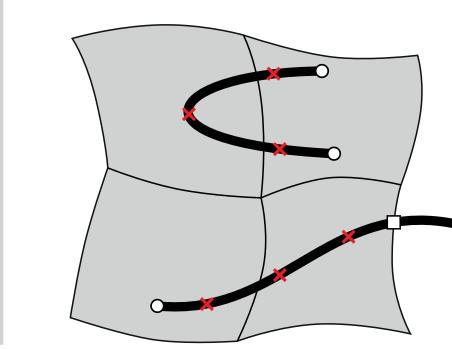


The discrete mapping  $\circ \chi_h$  of the solid shape functions on to the beam results in strong and weak  $\triangle$  discontinuities, which has effects on the accuracy of the numerical integration. Two integration algorithms are compared, element- and segment-based integration [4].



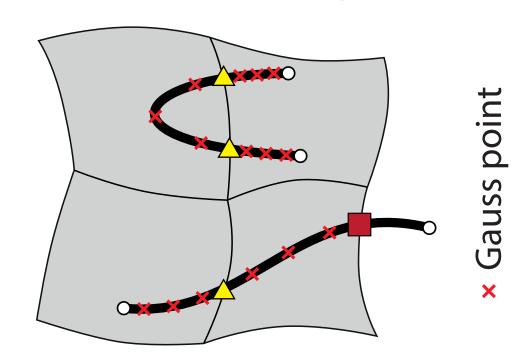
### element-based

- simple algorithm
- low accuracy across discontinuities

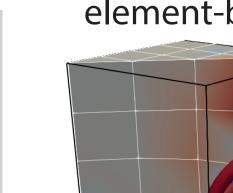


#### segment-based

- complex algorithm - accurate even with low number of Gauss points



# **Numerical Examples**



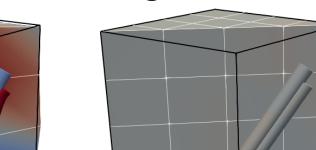
fication

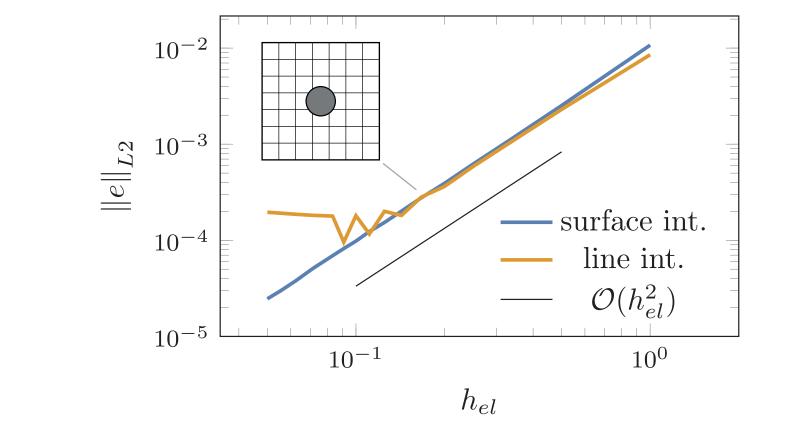
/ vei

consistency

/ validation







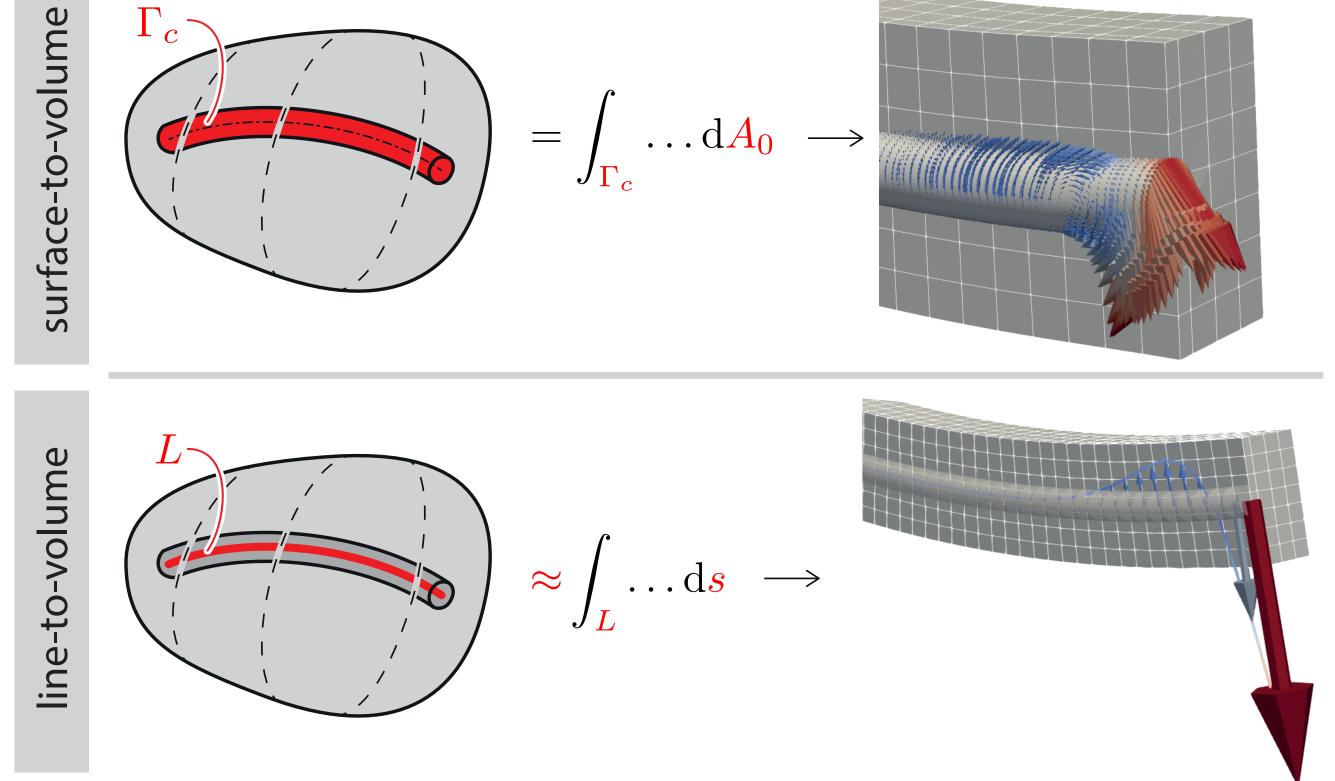
In the beam-to-solid volume mesh tying case the displacements of the beam surface are coupled to the solid, via

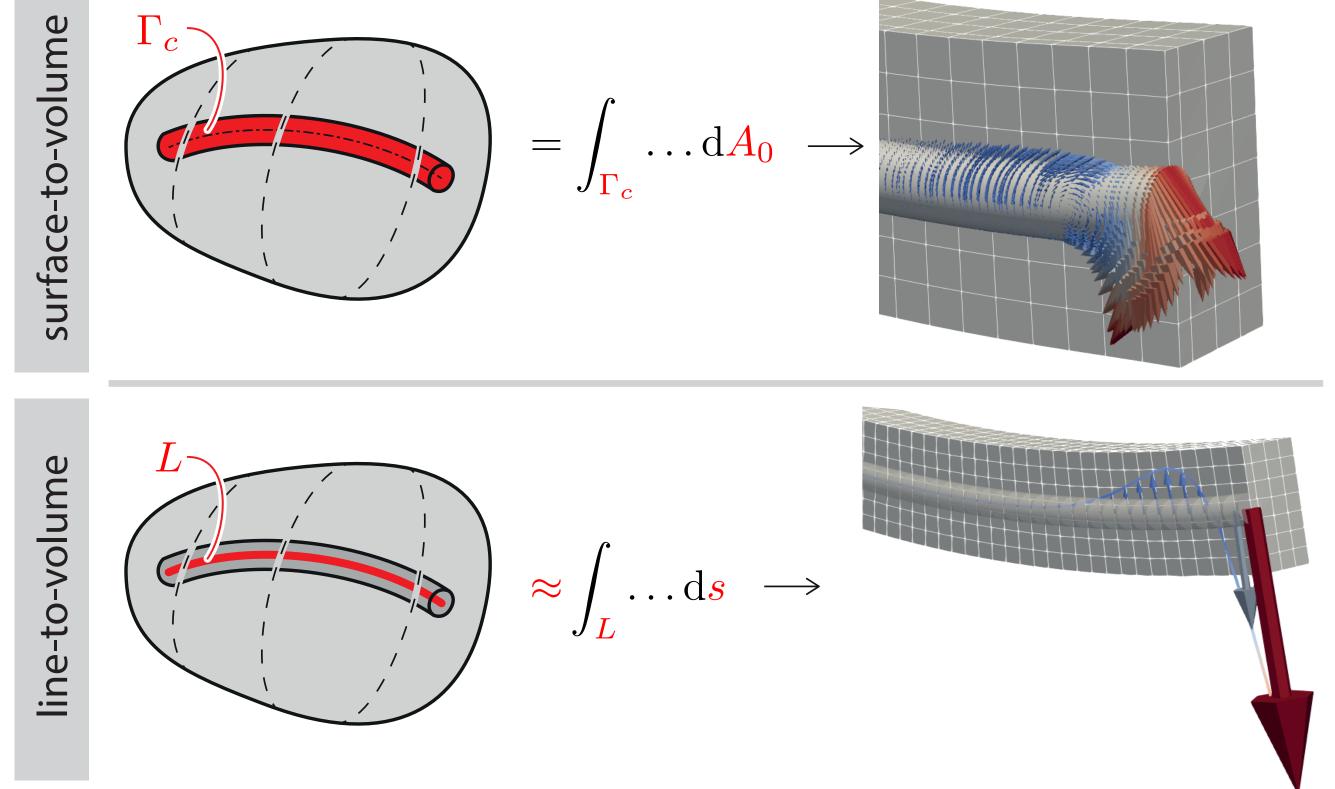
$$\underline{u}^B - \underline{u}^S = \underline{0}$$
 on  $\Gamma_c$ 

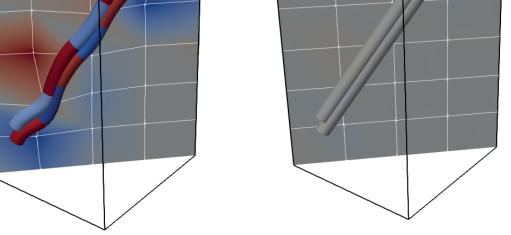
Using a mortar method [2, 3] to discretize the coupling constraints leads to the following coupling contributions to the global weak form, where  $\underline{\lambda}$ are the coupling tractions, i.e. the Lagrange multipliers

$$-\delta W_c^f = \int_{\Gamma_c} \underline{\lambda} \left( \delta \underline{u}^B - \delta \underline{u}^S \right) \mathrm{d}A_0, \quad \delta W_\lambda^f = \int_{\Gamma_c} \delta \underline{\lambda} \left( \underline{u}^B - \underline{u}^S \right) \mathrm{d}A_0.$$

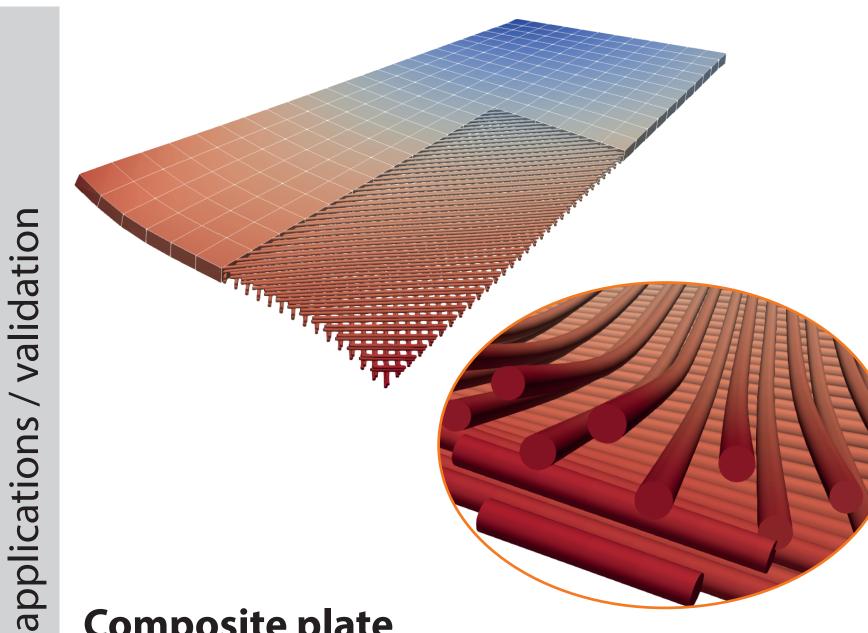
The evaluation of the surface integrals is computationally expensive. To circumvent this problem, the integrals over the beam surface are approximated with integrals over the beam centerline. This changes the coupling from a surface-to-volume coupling to a line-to-volume coupling.







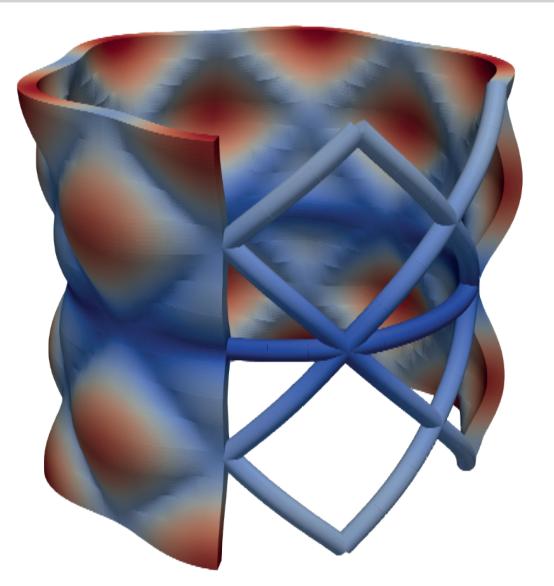
Patch tests are only fulfilled for segment-based integration.



#### **Composite plate**

The fibers in the plate are modelled as individual beams. Comparison with a homogenized model shows excellent agreement.

**Spatial convergence** is optimal for reasonable beam to solid element size ratios.



#### **Reinforced pipe under pressure**

This system can not be modeled with a homogenized approach. The solid is discretized with isogeometric elements.

### References

- Meier, C., Popp, A., Wall, W.A.: Geometrically exact finite element formulations for [1] slender beams: Kirchhoff–Love theory versus Simo–Reissner theory. Archives of Computational Methods in Engineering **26**(1), 163–243 (2019)
- Puso, M.A.: A 3D mortar method for solid mechanics. International Journal for Numer-[2] *ical Methods in Engineering* **59**(3), 315–336 (2004)
- Popp, A., Gee, M.W., Wall, W.A.: A finite deformation mortar contact formulation using [3] a primal-dual active set strategy. International Journal for Numerical Methods in *Engineering* **79**(11), 1354–1391 (2009)
- Farah, P., Popp, A., Wall, W.A.: Segment-based vs. element-based integration for [4] mortar methods in computational contact mechanics. Computational Mechanics **55**(1), 209–228 (2015)

### www.unibw.de/imcs

Computational Mechanics 66(6), 1377–1398 (2020)

### ivo.steinbrecher@unibw.de